

InVista™ Inspection & LifeQuest™ Assessment



Integrated Solution Set Addressing Unpiggable and Difficult Pipelines



Topics



- 1. Introduction
- 2. InVista™ Inspection Solution
- 3. InVista™ Comparisons
- 4. LifeQuest™ Data Viewer
- 5. Conclusion

Topics







1. Introduction

- 2. InVista™ Inspection Solution
- 3. InVista™ Comparisons
- 4. LifeQuest™ Data Viewer
- 5. Conclusion


Quest Integrity Group Introduction



Quest Integrity Group is built on a foundation of leading edge science and technology that has innovated and shaped the process, pipeline and power industries for nearly 40 years.

As a private business with a global presence, we are responsive to your needs and focused on empowering your operating and maintenance decisions.

Headquartered in Seattle, Washington, our team includes more than 100 employees with more than 60 dedicated engineers & scientists.





Abu Dhabi • Brisbane • Calgary • Denver • Eindhoven • Houston •

Seattle • Wellington



Some of Our Clients















elpaso











Marathon
Oil Corporation











SK Corporation





























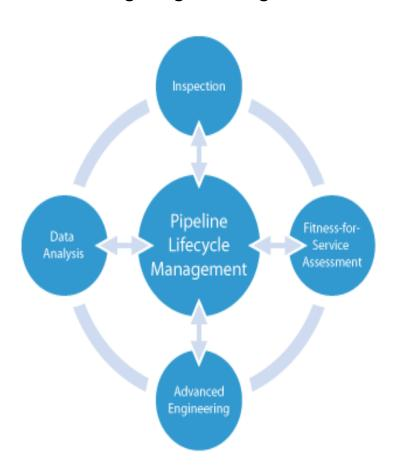
Quest Integrity Group Pipeline Services





Providing Engineering Solutions

Asset Integrity is Our Core Business



Asset Performance Optimization

Computational Fluid Dynamics

Condition Assessment Failure Investigation

Field and Laboratory Services

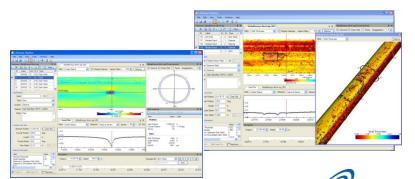
Materials Consulting, Research & Metallurgy

Process Engineering Remnant Life Calculations

Risk-Based Inspection

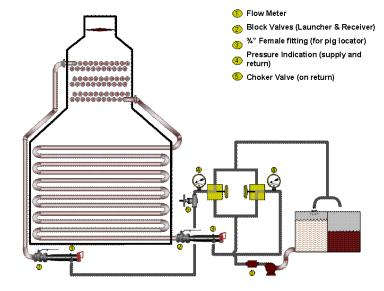
Specialized NDT Solutions


Structural Integrity/Life Assessment

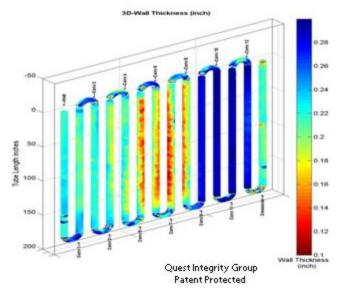


InVista[™] Technology Origin

Free Swimming UT Furnace
Tube Inspection System –
designed to fully navigate short
radius - 1D serpentine coils in
both radiant and convection
sections








Targeting Unpiggable and Difficult Pipelines

World Pipelines



Piggable

Difficult

Regulatory

Compliance

■ Piggable

- Industry consensus estimates 30-40% of the world's pipelines are classified as "unpiggable."
- At least another 10% of the piggable pipelines are so called "difficult" pipelines.



InVista™ Gives You Options
Against conventional ILI
tools in difficult or
problematic inspections

Assessment Options

Conventional Inline Inspection





Corrosion
Damage
Assessment
Methods







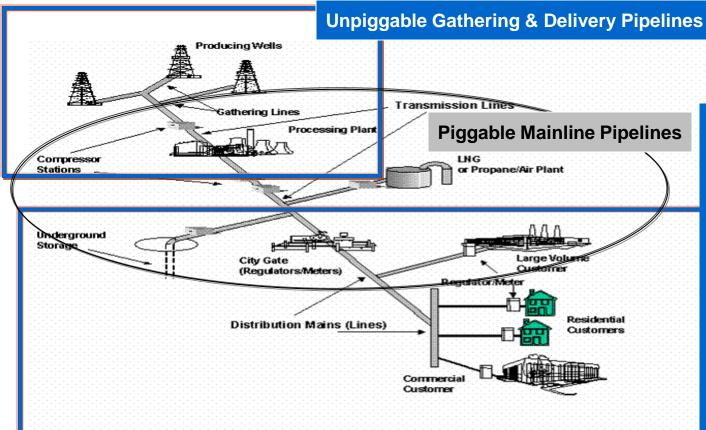






Solving Your Pipeline Inspection Challenges





•Bidirectional & collapsible to > 30% ID reductions

•Bend radius to ≥ 1D

Back-to-back, mitres & tight >90° radius turns

 Multi-diameter & dualdiameter capabilities

 Minimal operating pressure requirements-down to 50psi

 Applicable for both ferrous and non-ferrous materials

Inspection distances of >100 Miles

Unpiggable Transportation & Distribution Pipelines



Topics







- 1. Introduction
- 2. InVista™ Inspection Solution
- 3. InVista™ Comparisons
- 4. LifeQuest™ Data Viewer
- 5. Conclusion

InVista™ Ultrasonic Inline Inspection





InVista™ provides:

- High-fidelity ultrasonic inline inspection of unpiggable and difficult pipelines 3" (75mm) – 14" (355mm) in diameter
- Combined absolute wall loss and full geometry dimensions in a single pass
- Circumferential, longitudinal and ID/OD location of defects with referencing
- High-density direct measurement ultrasonic technology provides accurate, repeatable results measured to 0.005" (0.127mm) precision & 0.030" (0.762mm) remaining wall



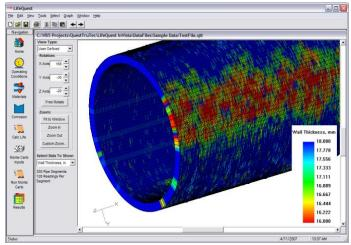


InVista™ Advantages

InVista™ High-Fidelity Approach

- The term "high-fidelity" refers to the reproduction of sound and images with minimal distortion. Less distortion means superior, more accurate data.
- Signal distortion and other noise effects can reduce the ILI tool's ability to fully discriminate and properly size pipeline flaws, thereby exposing you to increased risk.
- By design, InVista™ is not subject to the same noise effects associated with movement, pipeline disturbances and related wear challenges as conventional tools.
- Our advanced approach produces the highest quality images available in the industry today.





InVista™ Benefits





Safety and Flexibility

- Lightweight, self-contained, compact tools are handled easily; no lifting machinery required.
- Industry-leading passage, bend and bidirectional capabilities negotiate damaged or restricted pipe.

Reduced Operational Risk

- Unique design reduces wear effects and minimizes tool impacts compared with conventional ILI tools.
- Solutions oriented—analysis of all line data vs. individual boxed flaw locations.

Cost-Effectiveness

- Linear UT sizing minimizes verification digs and improves excavation and repair confidence.
- Permanent line modifications are not required.

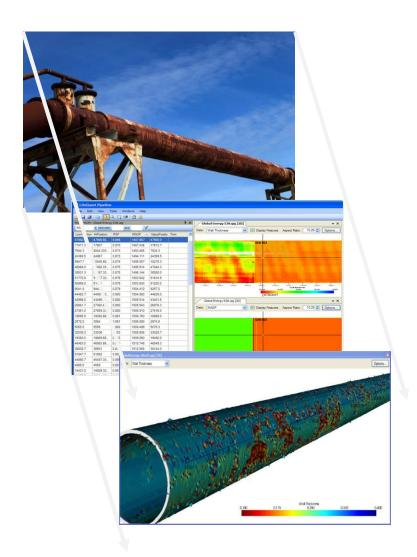
Time Efficiency

- Efficient inspections minimize offline status.
- Onsite turnaround and rapid data analysis allow real-time operating decisions.



InVista™ Delivers





High-Fidelity Ultrasonic ILI Survey

- Onsite technician certified NDT L II or greater.
- Report immediate conditions as defined by you and provided within 7 days standard, customized final report provided with approximately 30 days standard.

Fitness-for-Service Engineering Assessment

- Provides remaining strength and maximum allowable operating pressure (MAOPr) for entire length of pipe vs. limited locations only.
- Follows API 579-1/ASME FFS-1 local thinning assessment methodology (accepted Level 2 methodology in ASME B31G-2009).

LifeQuest™ Visualization and Analysis Software

- High resolution 2D and 3D views of wall-thickness and inner profile for 100% of your data.
- Fully synchronized data display windows for rapid examination of your inspection results.
- Client configurable feature table compatible with GIS systems and exportable to Microsoft Excel[®].



InVista™ Applications



































- Bore restrictions, step changes, reduced port valves •
- Cased crossings, pipe-in-pipe, vertical support members (VSM)
- Limited or missing launcher/receiver facilities
- Limited or unknown pipeline conditions
- Low flow or limited flow conditions

- Non-standard, bulging, oval, or offset pipe
- Offshore risers
- Significant wall-thickness variations
- Single entry/exit, line stoppage, plugged valves
- Unbarred tees and wyes



Case Study 1 - Requirements



Louisiana USA

This 4" (100mm) line develops a leak and regulators mandate that the line be taken out of service and inspected for repair.

Adding to the operator's sense of urgency was the fact the crude was selling around \$130 per barrel.

"We need this pipeline back in service ASAP..."

InVista™ is Successful





Launcher

- Minimal working area
- · Minimal trap length
- Unbarred 6" x 6" (150mm)
 tee at 6 o'clock

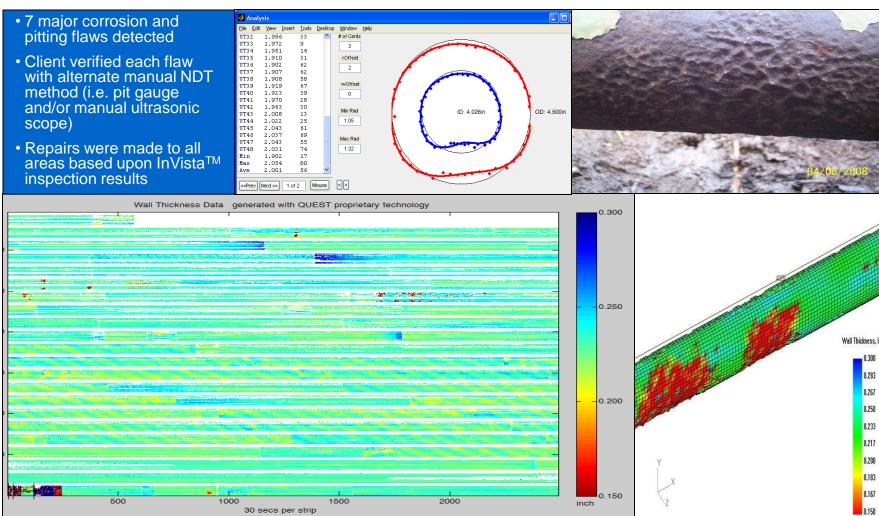
Receiver

- Minimal nominal pipe after valve
- Minimal trap length
- Line was not properly cleaned prior to ILI



Case Study 1 - Results





Case Study 2 - Requirements



California USA

Major client received an allotted budget to upgrade and make piggable all regulated assets.

After meeting with Quest this Operator realized it could inspect these lines for a small fraction of its entire budget.

"We do not want to spend the money to modify our pipelines unless it is absolutely needed..."

InVista™ is Successful





Pipeline Details

- •Same location for both launch and receive using client-owned 14" barrel.
- •Multi-diameter pipeline was easily inspected using two tools at client's request:
 - 1. Ran 8" (200mm) tool to 6" (150mm) reducer and back out.
 - 2. Ran 6" tool through 8" line, through 6" and back out.
- •Inspected over 1 mile of pipe below city streets with limited access.
- •No prior inspection due to tight bends, unbarred tee and plug valves
- Legacy line—no original drawings



Case Study 2 - Results



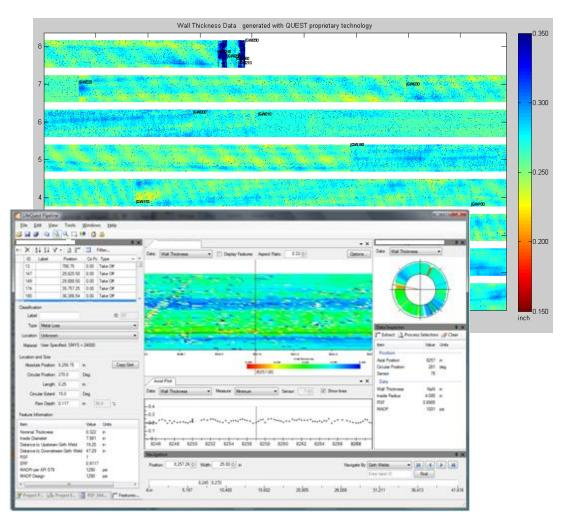
External flaw at 688 feet

- Length = 1.0 in (25.4mm)
- Width = 0.25 in (6mm)
- Depth = 0.122 in (3.1mm)
- 39% wall loss

RSF = 0.699 MAOPr = 1001 psi (69.03 bar) B31G = 1415.3 (97.6 bar)

1. Verified with prove-up dig

- 2. Location within one inch
- 3. Wall loss within one percent



Case Study 3 - Requirements



Alaska USA

Major client had problems with conventional ILI tools becoming stuck repeatedly and needed a solution.

Compounding issues: these pipelines contained cased crossings and there were minimal traps with limited space availability.

"We cannot risk getting another pig stuck because it will shut down our entire operation..."

InVista™ is Successful



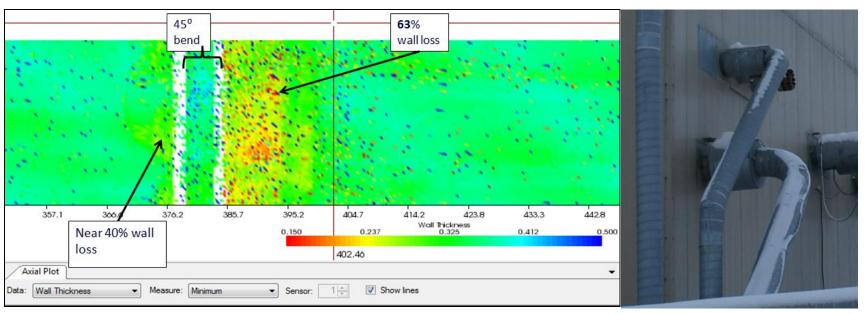


Pipeline Details

- •Two 6" (150mm) produced water pipelines tied together for approximately 7 miles
- •Pipeline pressure 1500 PSI (103.4bar) and 150 degrees
- •No prior inspection due to limited trap lengths--No modifications required for InVista
- •Launcher reduced from 12" (305mm) to 10" (250mm) to 8" (200mm) then to 6" (150mm) nominal in one instance
- •Insulated pipe could normally be inspected with manual UT, but this was >100 ft (33M) from the ground.

Case Study 3 - Results









Topics







- 1. Introduction
- 2. InVista™ Inspection Solution
- 3. InVista™ Comparisons
- 4. LifeQuest™ Data Viewer
- 5. Conclusion

Historical Assessment Methods



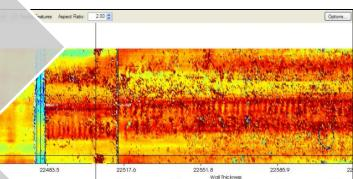


Conventional ILI

(includes tethered & BIDI)

- Conventional ILI tools are more demanding on operator and less capable than InVista™ single tool packaged solution.
- MFL is subject to secondary influences which can mask important components of the signal affecting detection and sizing of defects.





Direct Assessment

(includes guided wave & localized UT)

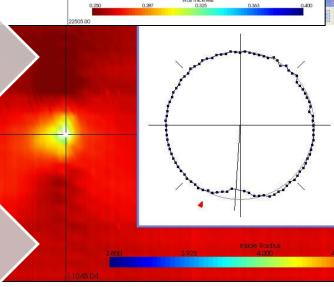
• Direct Assessment is subjective and only incorporates snapshots of your asset.

 Compare time required for capturing and assimilating field data and decisions based on presumptions against running a tool in 1 day with quantitative report prepared by specialists delivered in about 30 days.



Hydrostatic Testing

- Hydrostatic testing does not deliver value bursting pipe and increasing failure risk for other locations; does not properly mitigate risk, improve pipeline integrity, or otherwise provide actionable information.
- Operational constraints and limited operator assurance is not sufficient trade-off for reliable, accurate direct pipeline assessment.





Conventional ILI Comparison



Area of Interest		Traditional MFL	Traditional UTWM	InVista™	Operator Benefits Because:
Onsite Handling	Tool Transport	Heavy & Hazardous (magnets)	Heavy	Light / Safe	Quest incorporates air travel as our primary logistical option giving you the most cost-effective mobilization/demobilization method.
	Lifting Equipment	Heavy Equipment Required	Heavy Equipment Required	All Tools < 100 lbs	Transport between work areas or facilities is simplified as no lifting equipment or associated personnel are required.
	Tool Length	Start at 6 feet	Start at 6 feet	All Tools < 6 feet	Small working spaces are sufficient and InVista easily accommodates short trapsall we need is a pipe opening large enough to insert the tool.
	Standard Overhaul	day(s)	day(s)	hours	Rapid onsite turnaround is standardour unique design minimizes areas that can become damaged by pipe wall, debris, and/or wear.
Tool Passage	Movement	Regulated Pressure >350 psi	Regulated Pressure >350 psi	Near-neutral buoyancy	InVista requires only a 10-15 psi differential pressure and very low line pressure requirement (50 psi).
	Direction	Downstream	Downstream	BIDI including odometer	Bidirectional capabilities minimize pipeline modifications.
	Collapsibility	15-25%	15-30%	50-60%	Heavy ID restrictions or passage issues are mitigated.
	Propulsion & Centralization	Cups / Disks	Cups / Disks	Brushes	Brushes offer better wear, less jeopardy from pipeline effects, and capabilities for maneuvering in oval and offset pipe.
	Sensor Lift-Off	Assembly Rides Pipe Wall	Assembly Rides Pipe Wall	Unaffected	InVista sensors do not ride along the pipewall and therefore are not affected by disturbances, welds, mechanical damage, etc.
	Multi Wall	Available	Available	Standard	Same tool can be calibrated to nominal OD based on specific needs.
	Bends	1.5	1.5	1.0	Tightest bend capability on the market180 degree back-to-back capability.
Measurment	Method	Indirect (Qualitative)	Direct (Quantitative)	Direct (Quantitative)	Repeatable, objective, faster data processing is a standard UT attribute.
	Feature Base	Nominal W/T	Exact (Actual)	Exact (Actual)	UT data is ideally suited for integrity assessment, FFP studies, and of particular use in pipeline up-rating process.
	Combination Tool	Available	Available	Standard	InVista is the most compact combined metal-loss and deformation tool on the market, providing the most critical information in a single tool pass.
Performance	Accuracy	± 10% of w/t	± 0.005"	± 0.005"	Better Probability of Detection (POD) and sizing provide precise feature calls.
	Confidence	80%	95%	95%	Higher confidence levels provide considerable savings by minimizing required digs and extending repair programs over longer time periods.
Analysis	Standard Reporting	60 day final	60 day final	30 day final	Faster data assessment delivers faster results.
	Data Verification	May require calibration dig	Not Required	Not Required	UT stores actual w/t value for every location within the pipe.
Repair	Feature Calls	Subjective	Objective	Objective	UT data measures pipeline characteristics directly and with better tolerance when compared with MFL indirect approach.
	Demagnetization	Likely	Not Required	Not Required	MFL tools permanently magnetize the pipe and this can complicate welding during repair work.

QUEST
INTEGRITY GROUP
Process * Pipeline * Power

Consequence of Tolerance

erance

The magnitude of your rehabilitation and repair work is greatly affected by tool tolerances. "The best tolerances result in the least repairs, which means money saved in the repair program."

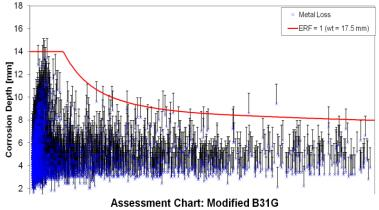
Choosing to run tools with better tolerances increases your efficiencies and decreases waste, allowing more effective decision-making.

UT Inspection → higher return on investment because of accuracy driven efficiencies.

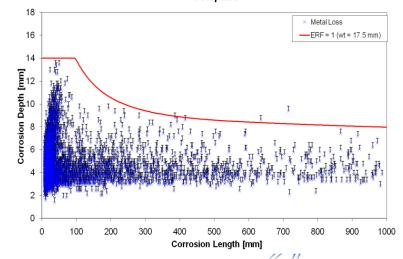
The higher accuracy and confidence that InVista™ offers increases your profitability, maximizes limited resources, and results in more effective risk mitigation when compared with MFL tools.

How much unnecessary planning, man hours, resource scheduling, and/or pressure down-rating can you and your company afford?

Assessment Chart: Modified B31G
Metal Loss: MFL Specification (+10% wt)
=> 34 Repairs



Assessment Chart: Modified B31G
Metal Loss: UM Specification (+0.4 mm)
=> 4 Repairs



Asset Longevity | Pipeline Performance



Topics







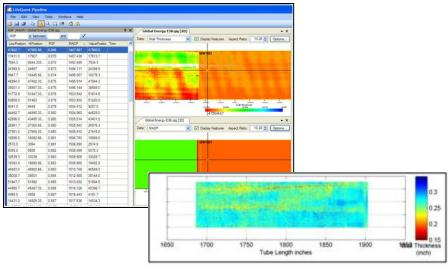
- 1. Introduction
- 2. InVista™ Inspection Solution
- 3. InVista™ Comparisons
- 4. LifeQuest™ Data Viewer
- 5. Conclusion

LifeQuest™ Data Viewer



Level 2 API 579 Fitness-for-Service

- Section 5 Level 2 API 579 Fitness-for-Service assessment performed on 100% of inspection data
- Remaining strength factor (RSF) and reduced maximum allowable operating pressure (MAOPr) calculated along entire length of pipeline
- Calculations summarized for each section of pipe
- Double-clicking on a row will cause the view windows to interactively pan to that position





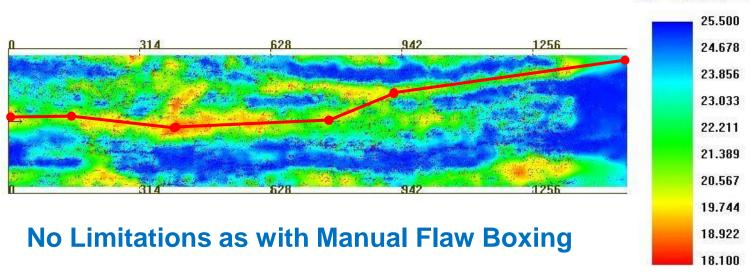




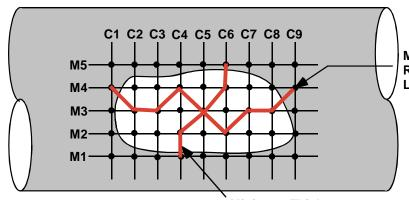
Assessing Your Entire Asset



Wall Thickness, mm



- Obtain thickness data from inline inspection
- Compute RSF at short segments
- Rank corrosion damage over various segments



Minimum Thickness Readings in the Longitudinal Direction

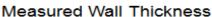
Minimum Thickness
Readings in the
Circumferential Direction

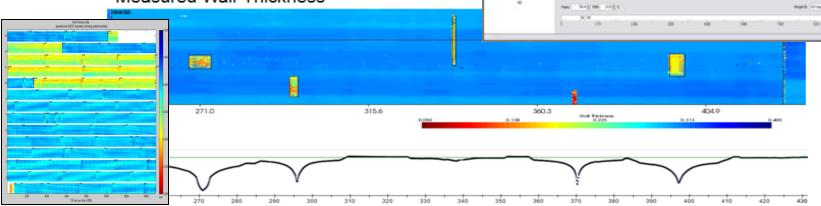


LifeQuest™ Advanced Visualization

Converts ILI data sets into synchronized 2D and 3D views

- · Better defect characterization
- Simultaneous visualization of multiple data values
- More accurate defect growth models
- Visualization allows operators to improve mitigation
- Advanced analysis improves Fitnessfor-Service assessment

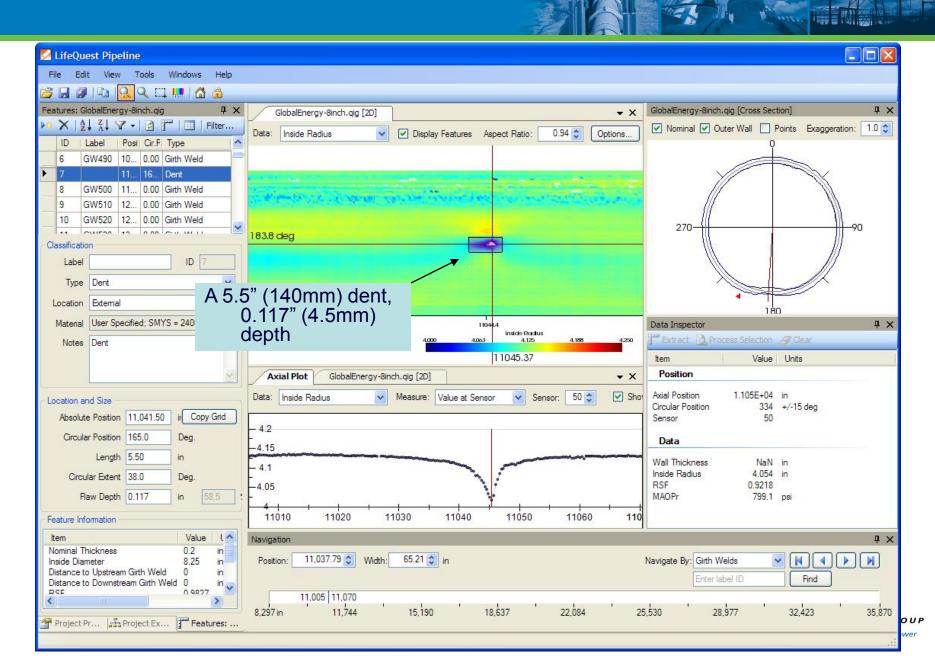




Calculated RSF

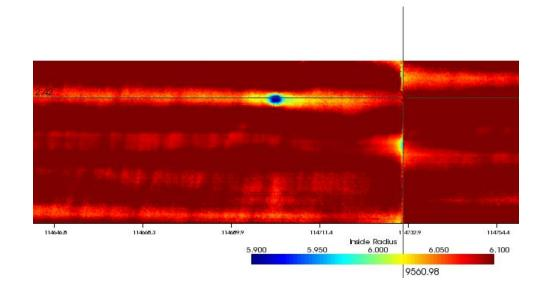


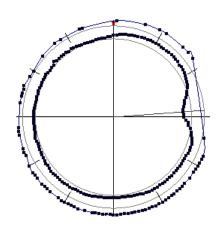
Deformation Data

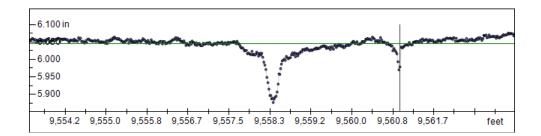


2% Topside Dent

- Inspection of 12" (305mm) petroleum line under streets in a major metropolitan area
- Over 100 dents detected in 3 mile section
- Radius plots of worst dent shown here (~ 2%)
- Dent is located in top half of pipe and thus is a mandatory repair



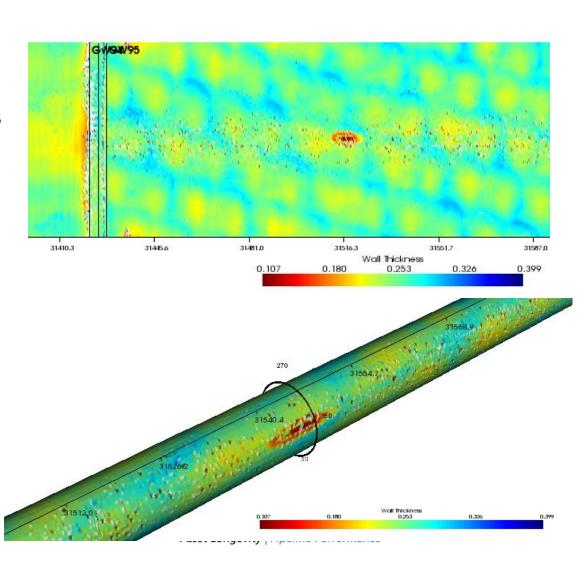






External Corrosion

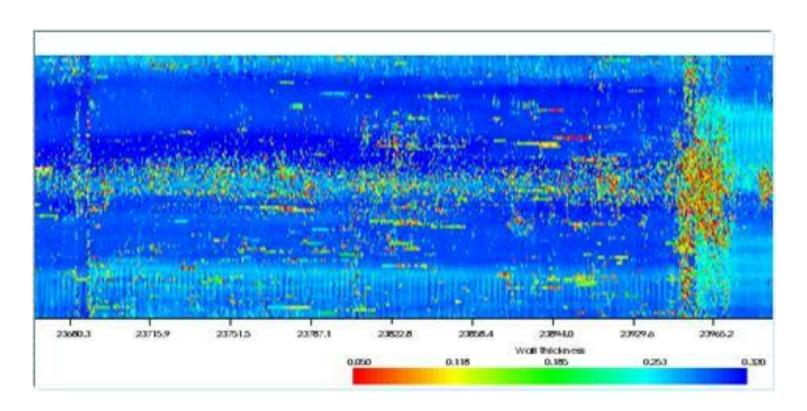
- Inspection of 8" (200mm) wharf acid line
- Remaining wall thickness less than 0.100" (2.5mm).
- Pipe was rubbing on a support.
- Client removed section and verified damage.



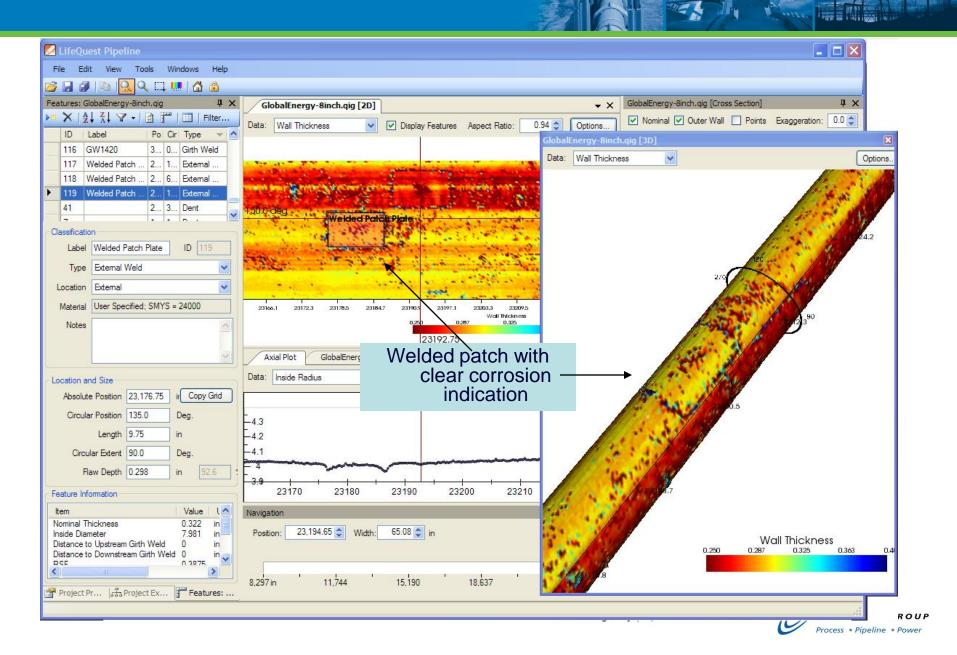
Widespread Corrosion



Representative area of widespread corrosion - over 80% wall loss shown:

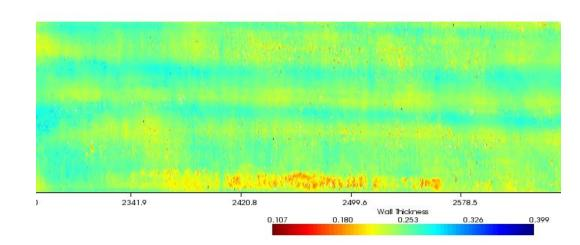


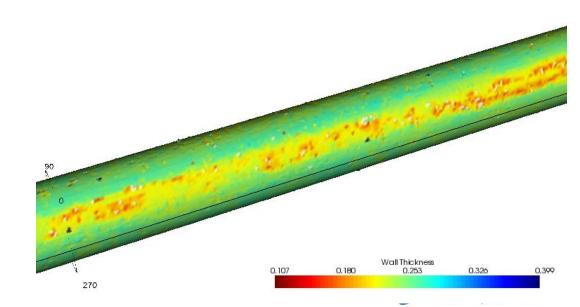
Welded Patch with Corrosion



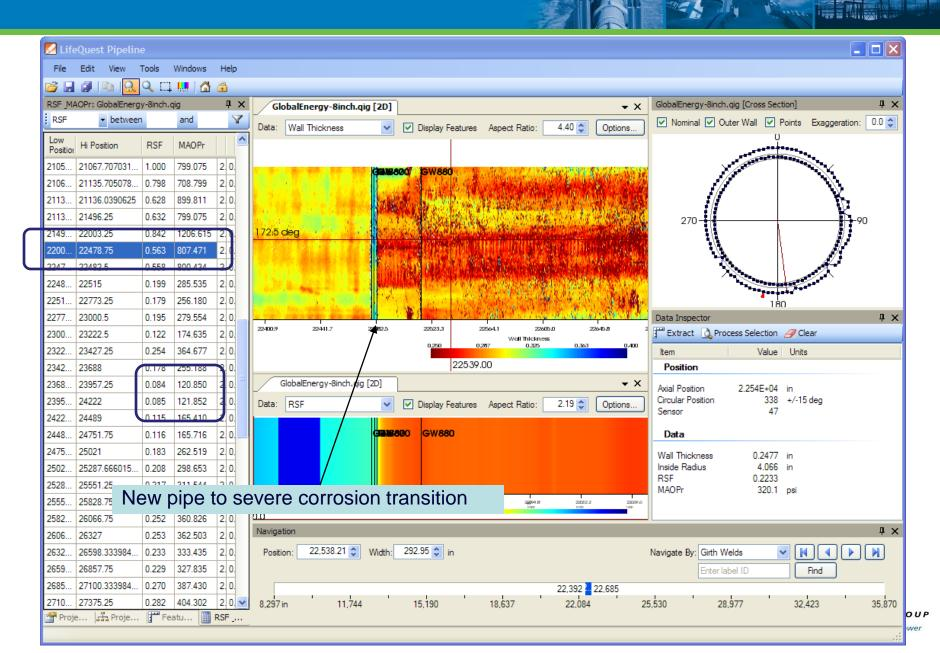
Road Crossing

- Inspection of 8" (200mm) wharf acid line
- T_{mm} = 0.163 in. (4.14mm)
 (33% wall loss)
- Corrosion is located under road crossing.
- Satisfies API 579 Fitness-for-Service criteria for continued operation at current operating pressure.





New Pipe Transition



Excessive Weld Penetration & Erosion

402.5

403

403.5

404

404.5

Tube Length inches

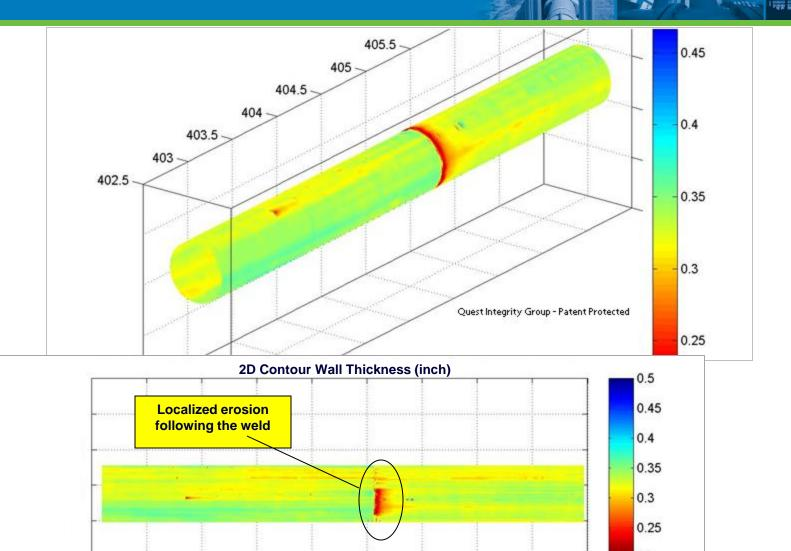
405

405.5

406

Quest Integrity Group - Patent Protected

406.5

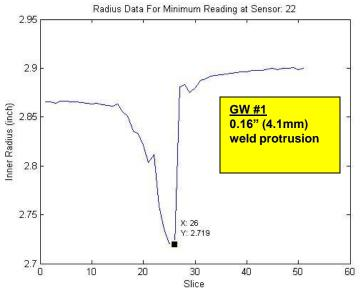


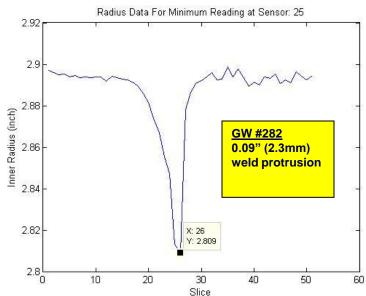


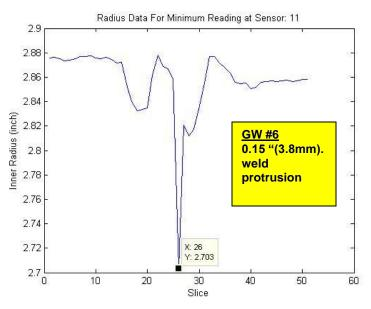
40all Thickness

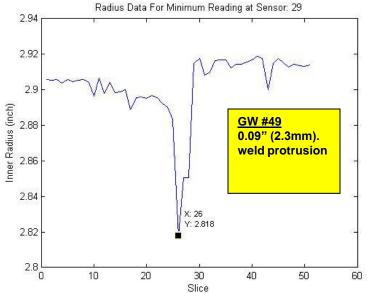
(inch)

Special Weld Penetration Analysis










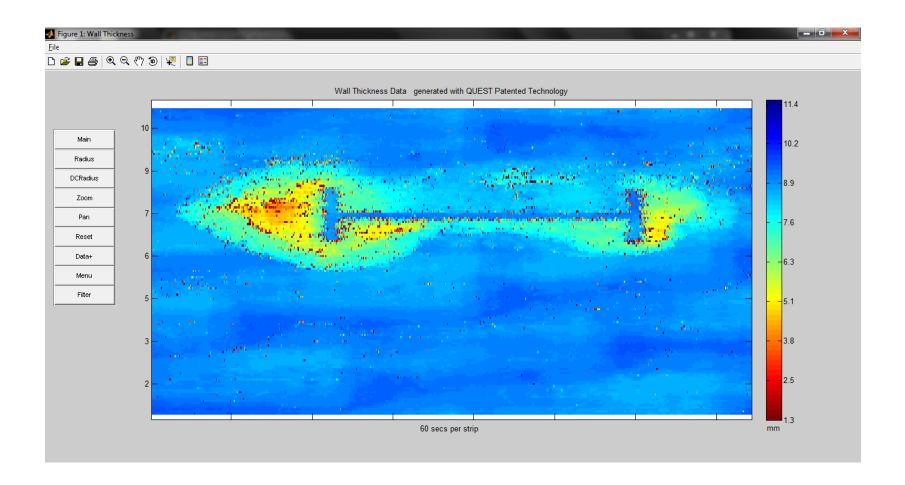
Pipeline supports





Pipeline supports







Topics





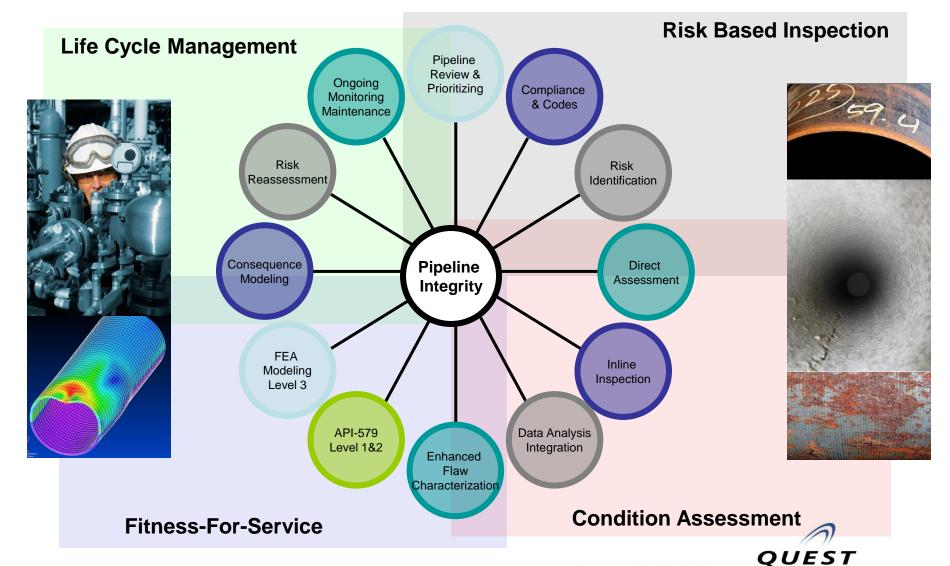


- 1. Introduction
- 2. InVista™ Inspection Solution
- 3. InVista™ Comparisons
- 4. LifeQuest™ Data Viewer
- 5. Conclusion

Collaborative Engineering Solutions



Process • Pipeline • Power



Helping the Unknown Become Known



In Summary:

- 1. InVista™ ultrasonic inline inspection overcomes challenges associated with pipelines that until now have limited the capabilities of conventional pigging systems.
- 2. LifeQuest™ data delivers more actionable and timely information that is as reliable and regulatory credible when compared to today's cumbersome, conventional analytical approach.
- Quest Integrity Group offers an unmatched global pool of engineering talent, cutting-edge assessment technologies, and a culture of client responsiveness, understanding and professionalism.







InVista™ Gives You Options



and finally.....



Thank you for your attention. Enjoy the rest of the PPSA event.



